



Botte-Boot.com

WORKING ON STORY TELLING SKILLS



Bilinguisme en Ontario: cas de trouble ou de développement typique chez les enfants

Bilingualism in Ontario: Communication disOrders and Typical development

Helpful tips:


Storytelling is a language skill that can be developed in any language. In most cases, the structure stays the same from one language to another.

- ·Who? • What?
 - When? • Where?
- Problem Solution
- The first problem wasn't solved. • Find a new solution.
- What happened at the end of the story?
 - How did the story end?
 - · How did the characters feel?


Try the attached worksheets with your child!

CREATE YOUR OWN STORY!!

WHO, WHAT, WHERE, WHEN, PROBLEM, SOLUTION...




BOTTE-BOOT.COM



Sketch your characters here:

Ex.: A boy and his kayak





Sketch your situation here:

Ex.: He wants to kayak across the lake




WHERE



Sketch the location of your story here:

Ex.: At his family's summer cottage





When does your story take place:

Ex.: Early in the morning



PROBLEM



Sketch your problem here:

Ex.: He can't find his paddle



SOLUTION



Sketch your solution here:

Ex.: He decides to make one using a stick, a small sign and some rope

Now write your story here:

| Ex. | | | | |
|---|--|--|--|--|
| One early morning, a boy named Linus wanted to take his | | | | |
| kayak across the lake at his family's summer cottage. | | | | |
| But, he couldn't find his paddle. He was very disappointed. | | | | |
| He found a stick, an old sign and a piece of rope and made | | | | |
| himself a paddle. Linus was able to paddle across his lake. | | | | |
| He was very proud of himself! The End. | | | | |
| | | | | |
| | | | | |
| | | | | |
| | | | | |
| | | | | |
| | | | | |
| | | | | |

| _ | | |
|---|--|--|
| | | |
| | | |
| | | |
| | | |
| | | |
| | | |
| | | |
| | | |
| | | |
| | | |
| | | |
| | | |
| | | |
| | | |
| | | |
| | | |
| | | |
| | | |
| | | |